

## Sink Milanello Copper workstation

Kitchen Sinks Code: 1034 058



#### DETAILS

Coloring	Copper
Edge/Installation Type	Flush-mount   Top-mount
Finish	PVD
Material	AISI 304 stainless steel
Texture	Brushed in line
Base	80 cm
Dimensions	806 x 520 mm
Standard fittings	Fixing hooks, gasket, drain, overflow and siphon, boxed packing
Mixer holes	2 standard holes - 3rd hole on request

Built-in hole	View technical data sheet
Drainer	No
Width	81 cm
Bowl dimension	750 x 374 mm
Number of bowls	1 bowl
Waste fitting	Drain with automatic control SPACE PUSH COPPER - PB

#### EQUIPMENT

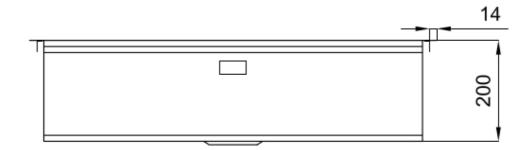
2 x Black grid Milanello 8100 602 1 x Space Push Copper automatic waste fitting 8407 122

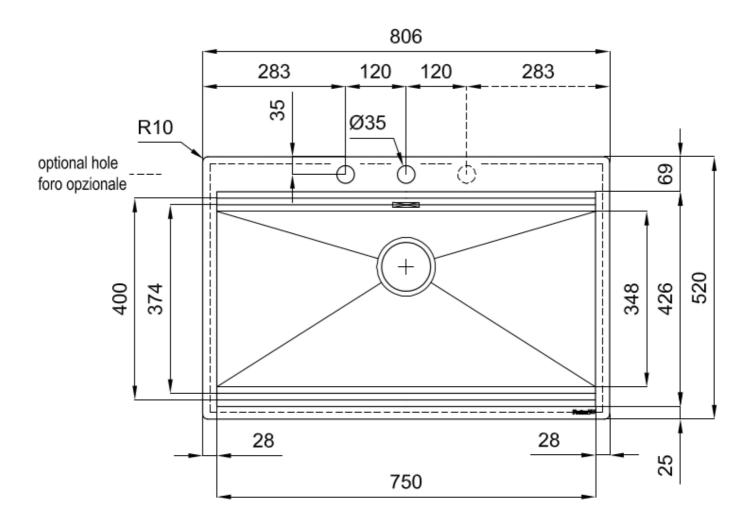
#### FEATURES

Copper	The Copper finish is obtained by treating steel with a physical process called PVD (Phisical Vacuum Deposition) which deposits particles of noble metals on the surface. The result is a unique and refined aesthetic effect, and an improvement of the mechanical properties of the steel which is more resistant to impact and scratches.
2nd / 3rd hole availaible	The sink can be customized with the execution on request of additional holes, usable for double-hole mixers, for remote controlled drains or for the installation of soap dispensers. The positions are marked on the drawings with dotted line holes.
Automatic waste fitting	The waste-fitting with round remote knob is supplied; a practical accessory which makes it unnecessary to get wet in order to drain the water from the bowl.

Diamond-shape bottom	The draining of water is an important feature in a sink, and it's always taken good care of in Foster products. In the bent-welded sinks, which would have a flat bottom, the proper draining is guaranteed by the elegant beveling, which helps the water flow.
Double mixer hole	The large tap counter is already fitted with a series of 2 tap holes. In the second hole it is possible to install the remote control of the automatic drain or, alternatively, a practical soap dispenser.
High thickness	1mm thick steel. A significant thickness, which guarantees the maximum sturdiness and durability.
Perimetral overflow	The overflow is always a security on the Foster sinks that prevents the overflow of water in case of oversights. The perimeter drain solution improves aesthetics thanks to its square and essential shape.
Save space system	Drain and siphon are designed to leave as much space as possible in the under-sink area, more and more useful today for theseparate waste collection systems.
Small radius	Bowls with squared shapes with a modern design and an increased capacity, for a minimal aesthetics connected with an extreme practicity.
Space waste fitting	The elegant SPACE steel cap closes the drain and leaves no visible residues collected in the basket below. Space also has a small footprint and allows the optimal use of the under-sink compartment.
Triple recess - sliding accessories	The Foster Milano sink has an ingenious design that makes it simple to use a large set of optional accessories. On the topmost supporting step, the innovative Black grids slide, creating a large and practical surface to rinse food and crockery. The second step is meant to support and allow the sliding of a complete combination of accessories, which make some operations practical and safe: rinse, drain, slice, grate everything can be done inside the sink. The third supporting step is on the bottom of the bowl. On this step one can rest the Black grids, making it possible to rinse foodstuffs without their coming in contact with the bottom of the sink, which may be dirty.

### **TECHNICAL DATA**





### Milanello Optional accessories / Accessori opzionali

The "rails" system makes it possible to use a combination of numerous accessories. Grids, chopping boards, utensils' ranging system, bowls and containers of different dimensions can be alternated in the workspace with a simple gesture, and can easily be stacked, in order to be on hand at all times.

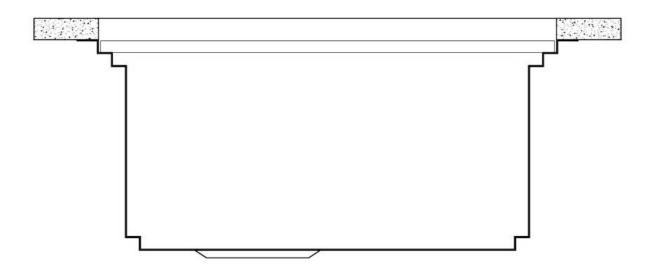
Il sistema di "corsie" rende possibile l'utilizzo combinato di innumerevoli accessori. Griglie, taglieri, portautensili, vaschette e contenitori di varie dimensioni si alternano nella zona di lavoro con un semplice gesto e possono essere impilati, sempre a portata di mano.





## Milanello Level 1

Compatible accessories/Accessori compatibili:

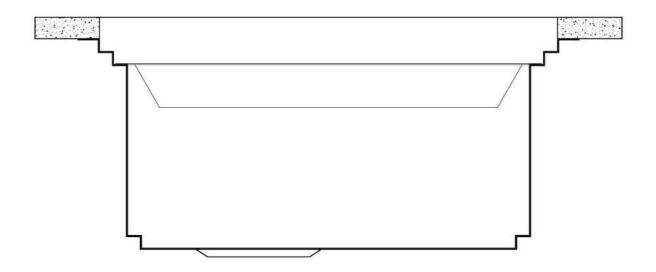




## Milanello Level 2

Compatible accessories/Accessori compatibili:

8100	306
8156	000

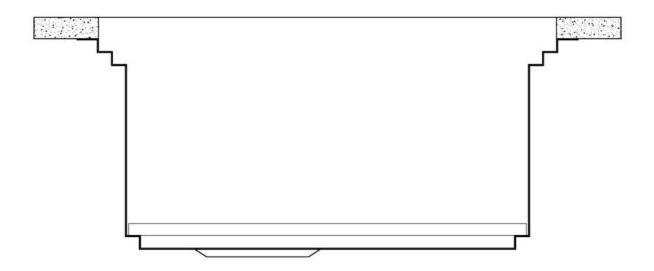




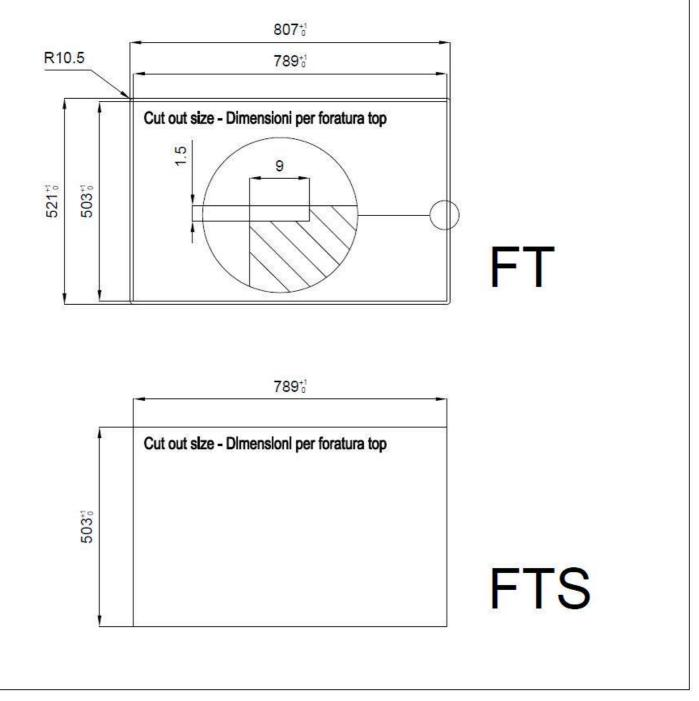
## Milanello Level 3

Compatible accessories/Accessori compatibili:

8100 602

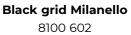


## Lavello MILANELLO cod. 1034/05\*



#### EQUIPMENT







Space Push Copper automatic waste fitting 8407 122

#### **OPTIONAL ACCESSORIES**



HPDE Chopping board 8657 001



HPDE Twin chopping board 8644 101



Stainless steel perforated tray 8156 000



Stainless steel plate rack 8100 303 \* only in combination with the accessory 8644 101



Stainless steel Plate rack 8100 306



Stainless steel plate rack only usable in combination with the accessories 8644 003 8100 154



Glass chopping board 8631 300



Graters kit with ring-holder and food collection tray 8159 101 \* only in combination with the accessory 8644 101



Stainless steel perforated tray 8151 000 \* only in combination with the accessory 8644 101



Walnut-wood chopping board 8642 004

#### **RECOMMENDED PAIRINGS**



Cooker hob Milanello Copper 7681 008



Cooker hob Milanello Copper 7680 008



Mixer Tap Omega Copper 8497 400